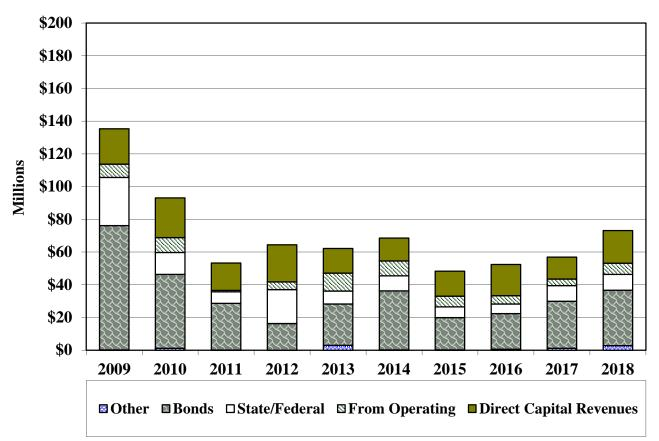
FY 16 - FY 18 Capital Fund Revenues

		\$ Change			
	Fiscal Year 2016 2017		2018	FY 17 to	
Revenue Source	Budget	Budget	Budget	FY 18	
Local					
Transfer from General Fund	\$3,136,950	\$2,977,556	\$6,087,130	\$3,109,574	
Local Income Tax	12,568,090	12,413,410	12,885,898	472,488	
Property Tax	727,220	806,500	2,986,500	2,180,000	
Bonds	15,898,480	28,620,904	28,792,534	171,630	
Non-Cash Notes	4,536,851	0	0	0	
Reallocated Bonds	5,900,712	177,642	5,049,907	4,872,265	
Reallocated General Fund Transfer	1,932,965	1,035,053	760,000	(275,053)	
Land Sales	336,919	0	0	0	
Public Schools Fund Balance	0	0	3,350,000	3,350,000	
Reallocated Property Tax	38,126	0	191,209	191,209	
Impact Fee - Parks	450,000	160,670	150,000	(10,670)	
Ag Transfer Tax	425,000	30,000	190,000	160,000	
Reallocated Impact Fee - Parks	0	0	200,000	200,000	
LOCAL TOTAL	\$45,951,313	\$46,221,735	\$60,643,178	\$14,421,443	
State					
Highway Administration	\$176,000	\$176,000	\$176,000	\$0	
Reallocated Highway User Revenue	0	0	22,409	22,409	
Library Development	0	ů 0	187,125	187,125	
School Construction	2,276,000	7,557,000	3,852,750	(3,704,250)	
Agriculture Preservation (MALPF)	500,000	0	1,000,000	1,000,000	
Highway User Revenue	1,206,008	1,110,000	1,665,396	555,396	
Reallocated Program Open Space	1,200,000	0	854,000	854,000	
Program Open Space	1,598,150	726,365	382,600	(343,765)	
STATE TOTAL	\$5,756,158	\$9,569,365	\$8,140,280	(\$1,429,085)	
Federal					
Federal Highway/Bridge	\$160,000	\$0	\$1,520,000	\$1,520,000	
FEDERAL TOTAL	\$160,000	\$0	\$1,520,000	\$1,520,000	
Other					
Municipal	\$516,000	\$871,000	\$405,400	(\$465,600)	
Grants	0	255,565	1,650,000	1,394,435	
Private	0	255,505	624,575	624,575	
Reallocated Developer Contribution	0	0	100,000	100,000	
OTHER TOTAL	\$516,000	\$1,126,565	\$2,779,975	\$1,653,410	
TOTAL REVENUES	\$52,383,471	\$56,917,665	\$73,083,433	\$16,165,768	
	ψυ2,505,471	φου, ττ, συο	Ψ15,005,455	φ10,105,700	

Capital Fund Revenues



This chart shows the capital budget by revenue source for FY 09 - 18.

From Operating includes current and prior year revenues from local sources transferred to the Capital Fund, including transfers from the General Fund and reallocated General Fund transfers.

State and Federal includes funds from sources such as the State School Construction Program, Program Open Space, Highway User Revenue, Rural Legacy Grants, State Agricultural Preservation (MALPF), and State Highway Administration.

Bonds include new and reallocated general obligation bonds.

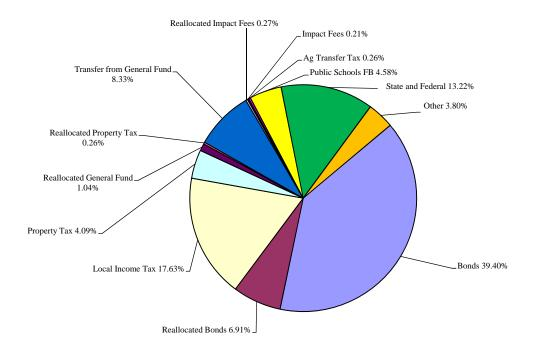
Direct Capital Revenues include funds earmarked by the Commissioners for use in the Capital Fund. These revenues are appropriated directly to the Capital Fund rather than being transferred from the General Fund. While generally 9.09%, in FY 18, 7.59% of Local Income Tax collected is appropriated for school construction. Approximately 2.25% of Real Property Tax is dedicated to agricultural preservation.

Other consists of revenues such as grants, developer contributions, and private, municipal, and community contributions.

Capital Fund Revenues

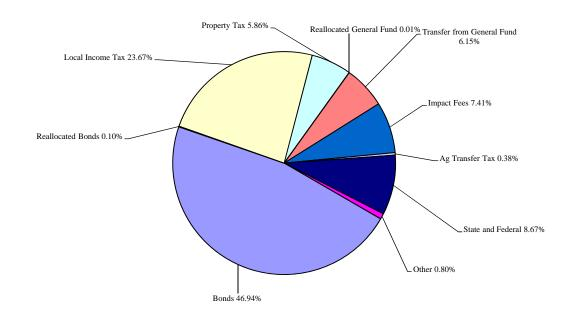
Fiscal Year 2018 Budget

\$73,083,433



Fiscal Year 2017 Budget

\$56,917,665



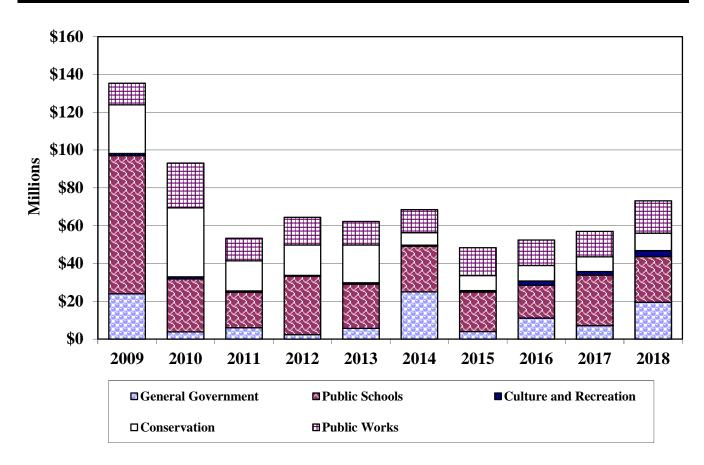
FY 16 - FY 18 Capital Fund Appropriations

		\$ Change		
-	2016	2017	2018	FY 17 to
Appropriation Area	Budget	Budget	Budget	FY 18
Public Schools	\$17,338,090	\$26,722,465	\$24,203,898	(\$2,518,567)
Conservation and Open Space	8,256,520	7,765,708	9,219,500	1,453,792
Public Works	13,412,545	13,393,456	17,064,405	3,670,949
Culture and Recreation	2,307,793	1,891,400	3,146,430	1,255,030
General Government	11,068,523	7,144,636	19,449,200	12,304,564
Total Appropriations	\$52,383,471	\$56,917,665	\$73,083,433	\$16,165,768

FY 16 - FY 18 Capital Fund Appropriations

Appropriation Area		\$ Change			
	2016	2017	2018	FY 17 to	
	Budget	Budget	Budget	FY 18	
Public Schools	\$17,338,090	\$26,722,465	\$24,203,898	(\$2,518,567)	
Conservation and Open Space	\$8,256,520	\$7,765,708	\$9,219,500	\$1,453,792	
Public Works					
Roads	\$12,670,245	\$13,102,256	\$15,047,805	\$1,945,549	
Bridges	742,300	291,200	2,016,600	1,725,400	
Public Works Total	\$13,412,545	\$13,393,456	\$17,064,405	\$3,670,949	
Culture and Recreation	\$2,307,793	\$1,891,400	\$3,146,430	\$1,255,030	
General Government					
County Facilities	\$8,418,523	\$2,145,236	\$12,547,200	\$10,401,964	
Criminal Justice/Public Safety	2,060,000	4,499,400	4,628,000	128,600	
Farm Museum	0	0	1,450,000	1,450,000	
Carroll Community College	300,000	100,000	350,000	250,000	
Libraries/Senior Centers	290,000	400,000	474,000	74,000	
General Government Total	\$11,068,523	\$7,144,636	\$19,449,200	\$12,304,564	
Total Appropriations	\$52,383,471	\$56,917,665	\$73,083,433	\$16,165,768	

Capital Fund Appropriations



This chart shows appropriations to the five principal groupings in the Capital Budget for FY 09 - 18.

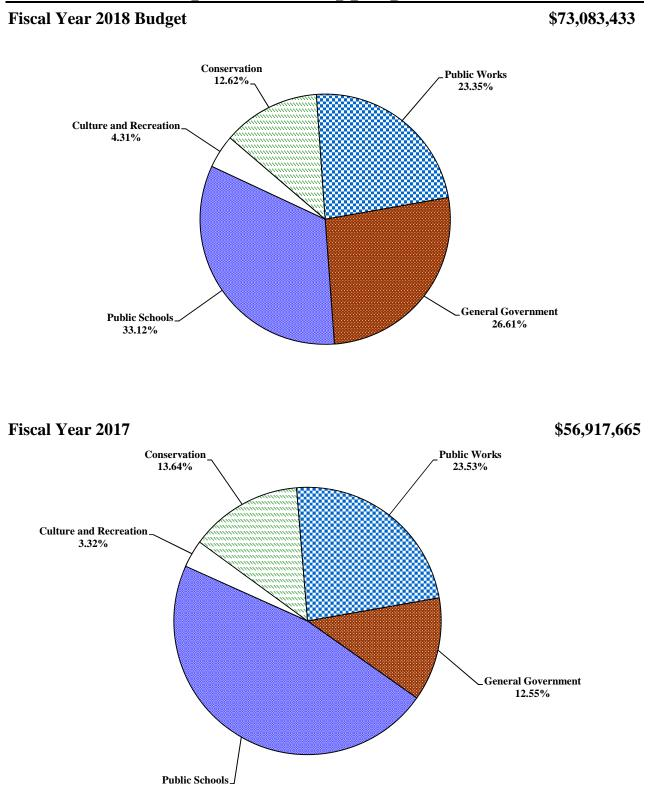
Public Schools includes school construction, renovation, and modernization projects.

Conservation includes agricultural preservation and easement programs, NPDES compliance projects, water development, and acquisition of property for other County uses, which may include future roadway easements and public facilities.

Public Works includes projects for the maintenance and construction of roads and bridges.

Culture and Recreation includes the purchase of land for parks, development of parks, ballfields, trails, Self-Help projects, park restoration, and Union Mills Homestead.

General Government includes Public Safety 911, Carroll Community College, Carroll County Public Library, Sheriff's Office, State's Attorney, Technology Services, Senior Centers, Farm Museum, and other County facilities.



46.95%

Capital Fund Appropriations

COMMUNITY INVESTMENT PLAN - Schedule of Reappropriations Fiscal Year 2018

Reappropriations may occur when there are unspent budgeted funds from a completed or cancelled project or when there is an unallocated project that holds funds for a future use.

Project		Amount/Source		
From	То	Current	Bonds	Other
9686 Cleaning and Painting of Existing Bridge Structural	Steel Design Manual Update	\$250,000.00		
9686 Cleaning and Painting of Existing Bridge Structural	Steel County Building Access System Replacement/Installation	100,000.57		
8586 Pavement Preservation 16	8627 Storm Drain Rehabilitation			\$22,409.00
8264 800 MHz and 911	Emergency Services Pagers	280,000.00		
9648 County Technology	Courthouse Facility Improvements MDEC	50,000.00		
8584 Stormwater Facility Renovations FY 16	Stormwater Facility Renovation FY 18		\$49,907.00	
9736 Town Fund	9139 Recreation and Parks Unallocated	30,000.00		
8688 Shipley Arena Indoor Track	8232 Park Restoration	50,000.00		
8592 Law Enforcement Facility Renovation	North Carroll High Renovation		2,600,000.00	
8592 Law Enforcement Facility Renovation	Charles Carroll Gymnasium and Community Space		2,400,000.00	
8175 Westminster Veterans Memorial Park	8701 Deer Park Phase II			1,054,000.00
8485 Piney Run Dam Repairs	Piney Run Dam Temperature Remediation	191,209.00		
	Total	\$951,209.57	\$5,049,907.00	\$1,076,409.00

COMMUNITY INVESTMENT PLAN FOR FISCAL YEAR 2018

	Total 2018	Loca Other	l Bonds	State	Federal and Other
PUBLIC SCHOOLS					
High School Science Room Renovations	\$200,000	\$200,000	\$0	\$0	\$0
HVAC System Replacement - Sandymount Elementary Infrastructure Renewal	418,000 1,000,000	0 1,000,000	418,000 0	0	0
Paving	575,000	575,000	0	0	0
Roof Repairs	170,000	170,000	0	0	0
Roof Replacement - Carrolltowne Elementary	1,612,000	0	779,000	833,000	0
Roof Replacement - Elmer Wolfe Elementary	1,872,000	0	903,000	969,000	0
Roof Replacement - Robert Moton Elementary	2,009,000	0	970,000	1,039,000	0
Roof Replacement - Runnymede Elementary Security Improvements	1,957,000 2,000,000	0 2,000,000	945,250 0	1,011,750 0	0
Technology Improvements	1,350,000	1,350,000	0	0	0
Transfer to Operating Budget for BOE Debt Service	10,940,898	10,940,898	0	0	0
Westminster High Electrical Equipment Replacement	100,000	0	100,000	0	0
PUBLIC SCHOOLS TOTAL	\$24,203,898	\$16,235,898	\$4,115,250	\$3,852,750	\$0
CONSERVATION AND OPEN SPACE					
Agricultural Land Preservation	\$5,509,500	\$2,986,500	\$1,333,000	\$1,190,000	\$0
Environmental Compliance	75,000	37,500	37,500	0	0
Stormwater Facility Renovation	335,000	0	335,000	0	0
Watershed Assessment and Improvement (NPDES)	3,300,000	0	2,894,600	0	405,400
CONSERVATION AND OPEN SPACE TOTAL	\$9,219,500	\$3,024,000	\$4,600,100	\$1,190,000	\$405,400
PUBLIC WORKS					
- ROADS - Design Manual Update	\$250,000	\$250,000	\$0	\$0	\$0
Highway Safety Improvements	30,000	\$250,000 0	30 0	30,000	30 0
Pavement Management Program	11,685,000	800,000	10,709,000	176,000	0
Pavement Preservation	1,050,000	0	0	1,050,000	0
Ramp and Sidewalk Upgrades	75,000	0	75,000	0	0
Small Drainage Structures	365,000 592,805	0 135,000	115,000 100,000	250,000 357,805	0 0
Storm Drain Rehabilitation Transportation/State Projects	1,000,000	1,000,000	100,000	337,803	0
	\$15,047,805	\$2,185,000	\$10,999,000	\$1,863,805	\$0
- BRIDGES -		* •	*** ****		\$100.000
Babylon Road over Silver Run	\$126,000	\$0	\$25,200	\$0	\$100,800
Bixlers Church Road over Big Pipe Creek Bridge Inspection and Inventory	112,000 37,000	0 37,000	22,400 0	0	89,600 0
Bridge Maintenance and Structural Repairs	55,900	55,900	0	0	0
Cleaning and Painting of Existing Bridge Structural Steel	218,700	58,700	0	0	160,000
Gaither Road over South Branch Patapsco River	275,000	0	59,000	0	216,000
Hughes Shop Road over Bear Branch	270,000	0	54,000	0	216,000
McKinstrys Mill Road over Sam's Creek	207,000	0	41,400	0	165,600
Stone Chapel Road over Little Pipe Creek	715,000 \$2,016,600	0 \$151,600	143,000 \$345,000	0 \$0	572,000 \$1,520,000
PUBLIC WORKS TOTAL	\$17,064,405	\$2,336,600	\$11,344,000	\$1,863,805	\$1,520,000
CULTURE AND RECREATION					
Bark Hill Park Improvements	\$250,000	\$150,000	\$0	\$100,000	\$0
Community Self-Help Projects	76,000	76,000	0	0	0
Deer Park Phase II	1,054,000	200,000	0	854,000	0
NCHS Stadium	1,000,000	500,000	0	0	500,000
Park Restoration	163,400	163,400	0	0	0
Recreation and Parks Unallocated Sports Complex Overlay	30,000 244,000	30,000 24,400	0 0	0 219,600	0 0
Tot Lot Replacement	70,000	7,000	0	63,000	0
Town Fund	9,030	9,030	0	0	0
Trail Development	50,000	50,000	0	0	0
Union Mills Building Renovations	200,000	0	100,000	0	100,000
CULTURE AND RECREATION TOTAL	\$3,146,430	\$1,209,830	\$100,000	\$1,236,600	\$600,000
GENERAL GOVERNMENT					
Carroll Community College Technology	\$350,000	\$350,000	\$0	\$0	\$0
Charles Carroll Elementary School Restoration	3,510,000	0	3,510,000	0	0
County Building Access System Replacements/Additions	276,000	276,000	0	0	0
County Building Systemic Renovations County Technology	425,000 1,150,000	0 1,150,000	425,000 0	0	0 0
Courthouse Facility Improvements for MDEC	330,000	50,000	280,000	0	0
Emergency Services Pagers	280,000	280,000	200,000	0	0
Farm Museum Building Restorations	1,450,000	50,000	1,400,000	0	0
Fleet Lift Replacements	179,000	0	179,000	0	0
Infrastructure Studies	30,000	30,000	0	0	0
Library Technology	100,000	100,000	0	0	0
North Carroll High School Restoration	6,205,000	0	6,205,000	0	0
Parking Lot Overlays Piney Run Dam Temperature Remediation	442,200 330,000	442,200 191,209	0 138,791	0	0 0
Public Safety Technology Improvements	885,000	885,000	138,791	0	0
Public Safety Training Center	3,133,000	0	1,483,000	0	1,650,000
Westminster Library Basement Renovation	374,000	-	62,300	187,125	124,575
GENERAL GOVERNMENT TOTAL	\$19,449,200	\$3,804,409	\$13,683,091	\$187,125	\$1,774,575
GRAND TOTAL	\$73,083,433	\$26,610,737	\$33,842,441	\$8,330,280	\$4,299,975
GRADD IUTAL	φ1 3,003,433	φ20,010,7 <i>31</i>	φJJ,0+2, 1+ 1	φ0,330,280	φ 4 ,277,773